# 24-INCH BUILT-IN UNDERCOUNTER WINE REFRIGERATOR











### WINE CAVE TECHNOLOGY™

Carefully tailored to mimic the ideal environment of historic wine caves, our exclusive design minimizes temperature fluctuations, reduces vibration, limits light passing through, and locks in humidity.

### PRECISE PRESERVATION

Ingenious features like an Smart Inverter Compressor help to keep your collection cool while minimizing temperature fluctuation and vibration.

### LIGHT AND HUMIDITY CONTROL

Dark-tinted, triple pane glass protects wine from damaging UV light while humidity control boosts humidity to optimum levels, helping to preserve quality and taste.

### INDEPENDENT TEMPERATURE ZONES

Two independent temperature zones help keep both white and red wines at the right temperature to bring out the very best taste.

### SIGNATURE FIT™ INTEGRATED DESIGN

Features an intelligent, symmetrical design that allows for flush installation, along with easy door reversal.

### **ECO FRIENDLY**

Engineered to reduce environmental impact and ENERGY STAR® certified.

### Style

Door Style	Panel Ready**
Door Swing	Reversible (Ships Right Hinge)

#### Innovation

Wi-Fi Enabled for ThinQ° Control with iPhone / Android App	Yes
Remote Operations	Yes
Remote Monitoring	Yes
Wine Cave Technology <sup>™</sup>	Yes
Smart Inverter Compressor	Yes

#### **Performance**

Temperature Zones	2	
Operating Temperatures	41° to 64° F	
Humidity Control	Yes	

### Modes

Sabbath, Demo, Power On / Off, Temp Control, Smart Diagnosis, Wi-Fi

### **Capacity and Storage**

Bottle Capacity		41
Storage Shelves		4
Shelf Material	1st, 2nd, 3rd	Beech Wood with Metal Accents
	4th	Metal

© 2024 Signature Kitchen Suite. All rights reserved. Design, features and specifications are subject to change without notice. Specifications are for planning purposes only. Consult the product's installation instructions for final dimensional data and other details prior to making cutouts or custom panels. Consult with a heating and ventilation engineer for your specific ventilation requirements. Non-metric weights and measurements are approximate. Smart features require Internet access.

<sup>\*</sup>When compared to leading brand wine refrigerators of similar size and capacity as of Feb. 2019.

 $<sup>\</sup>hbox{$^{\star\star}$Shown with professional stainless steel panel and handle accessory kit.}\\$ 

## SKSUW2401P 24-INCH BUILT-IN UNDERCOUNTER WINE REFRIGERATOR



### **General Features**

Digital Touch Controls w/White LED Display	Yes
Star-K Certified Sabbath Mode	Yes
ENERGY STAR® Certified	Yes

### **Installation Features**

Four Point Front Adjustable with 4 Wheels	Yes
Attachment Method to Cabinetry	Top with No Visible Screws
Front Serviceable	Yes
Anti-tip Bracket Included	Yes

### **Technical Specs**

Required Power Supply	115 V, 60 Hz, 15 Amp
Plug Type	3-Prong
Power Cord Length	61"

### **Dimensions and Weight**

Overall Width (inches)	23 11/16"
Overall Height (inches)	34 1/4" Min. – 34 5/8" Max.
Overall Depth Without Panel or Handles (inches)	22 7/8"
Overall Depth With 3/4" Panel, No Handles (Inches)	23 5/8"
Overall Depth With Optional Stainless Steel Panel and Handle Kit (Inches)	26 1/8"
Net Weight (approx.)	148 lbs.
Shipping Weight (approx.)	158 lbs.

### **Optional Accessories**

Refer to last page for accessories

### **Warranty Summary\***

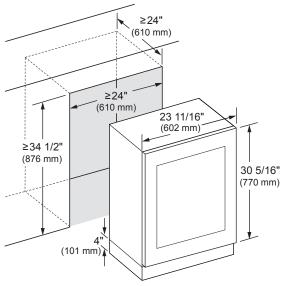
Limited Warranty, Parts & Labor	3 Years
Limited Warranty, Sealed System and Compressor, Parts & Labor	5 Years
Limited Warranty Compressor, Parts Only	10 Years

<sup>\*</sup>These warranties give you specific legal rights and you may have other rights that vary from state to state. For complete warranty details, refer to your Use & Care manual.

# 24-INCH BUILT-IN UNDERCOUNTER WINE REFRIGERATOR



### **CUTOUT DIMENSIONS - FLUSH INSTALLATION**



\*A minimum 4" (101 mm) finished return that matches the cabinet exterior is recommended on all sides and at the top of the cutout opening. The shaded area will be visible after installation.

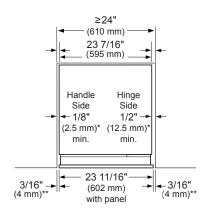
#### **Notes**

Wine refrigerator can be installed flush with 3/4" custom panel or optional stainless steel panel kit. With a 24" (610 mm) cutout depth, the front face of the refrigerator fits flush with 24" (610 mm) depth adjacent cabinets. Electrical must be installed in adjacent cabinet for flush installation.

**Electrical** – A 115V, 60Hz., 15 amp power supply is required. An individual properly grounded branch circuit or circuit breaker is recommended. Install a properly grounded 3-prong electrical receptacle recessed into the back wall or adjacent cabinet.

**Note:** GFCI (ground fault circuit interrupter) is not recommended.

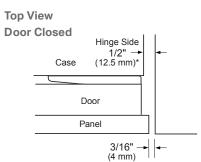
### INSTALLATION CLEARANCES - FLUSH INSTALLATION



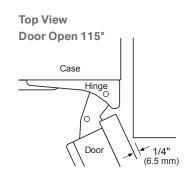
#### **Notes**

**Door Swing Clearances** – The installation must allow for clearances to adjacent walls or cabinets. This wine refrigerator is equipped with a 2-position door stop. The factory-set 115° door swing can be adjusted to 90° if clearance to adjacent cabinets or walls is restricted.

**Door Handle Clearances** – The door handle depth must be added to the dimension as noted to determine the total clearances required from adjacent cabinets or walls. This clearance will vary depending on the custom handle used. When using the Stainless Steel Door Panel Kit w/ Stainless Steel Handle, the door handle clearance with door open 115° is 11 3/4" (298 mm).







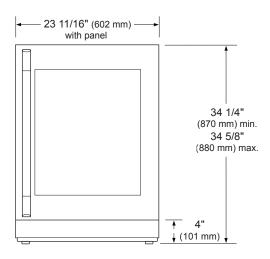
- \* Right hand hinge installation shown. When reversing the door, the hinge and handle side clearances also reverse.
- \*\* Side clearance at front panel

# 24-INCH BUILT-IN UNDERCOUNTER WINE REFRIGERATOR

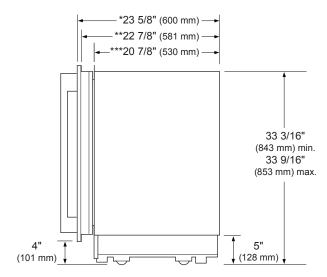


### **OVERALL PRODUCT DIMENSIONS**

### **FRONT VIEW**



### **SIDE VIEW**

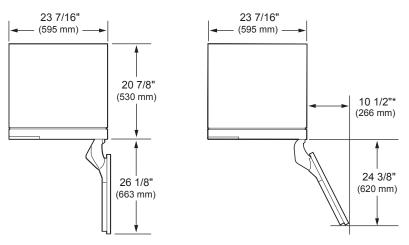


- \* Depth with 3/4" (19 mm) door panel
- \*\* Depth with door (no panel)
- \*\*\* Unit depth without door

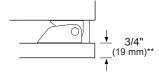
### **OVERALL PRODUCT DIMENSIONS**

## TOP VIEW DOOR OPEN 90°

# TOP VIEW DOOR OPEN 115°



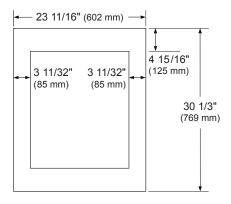
- \*Door handle must be added to this dimension.
- \*\*Varies depending on the thickness of the custom cabinet panel. The door panels in the optional Signature Kitchen Suite stainless steel door panel kit are 3/4" (19 mm) thick.



# 24-INCH BUILT-IN UNDERCOUNTER WINE REFRIGERATOR



## 3/4" CUSTOM PANEL DIMENSIONS – FLUSH INSTALLATION



### **Notes**

This unit is designed to be customized with a decorative panel. A field-installed custom door panel or an optional Stainless Steel Panel Kit is required.

**For Custom Panels:** Use templates provided with units to pre-drill holes for mounting panel brackets (provided with unit). Adjustment screws and instructions also provided with units.

### **OPTIONAL ACCESSORIES**

	Professional	Transitional	
Stainless Steel Panel and Handle Kit	SKSUK240WS	SKSUK240WMT	
Brushed Aluminum Handle			
Short - 22 3/4"	SKSHK230HS	SKSHK230HST	

Order 1 Short Handle